Assembly Picture

Item: BS1169 Barstool Series

Assembly Instruction

Carefully unpack all parts before attempting to assemble.

This page lists all the contents included in the box. Please take time to identify the hardware as well as the individual components of this product.
As you unpack and prepare for assembly,

As you unpack and prepare for assembly, place the contents on a carpeted or padded area to protect them from damage.

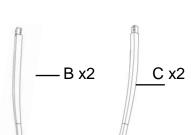
Parts List Code and Description Q'ty A - Barstool seat 1 2 B - Front legs 2 C - Back legs D - Front Slat with metal E - Back Slat 1 F - Side Slats G - Bolts M8*60MM 8 Φ4.2*50MM H - Screws 8 I - Lock washer J - Flat washer 8 K - Allen key 1

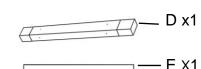
Item: BS1169 Barstool Series




A X1

Components



















Tools Required Screwdriver (Not Included)

